

Choosing Solidor

We understand that knowing your home and family are protected is a major factor when choosing a new door.

You can rest assured that with our door construction, coupled with our unique, reinforced door frame and Secured by Design locking systems, your home will be as safe as can be when you choose Solidor.

A typical foam filled door construction

Solidor's unique solid timber construction

40mm Foam Filled Centre performs thermally, but because this is a foam fill it is neither solid, nor secure.

Visible Edge Banding

as a result you will often see a different coloured line running the length of the door.

Gel Coated GRP Outer Skin

may offer protection but can be easily cut through. Also, because every door is a white blank that is surface painted they show scratches very easily.

3 Chamber Profile

which use valuable steel or aluminium reinforcements. Also, you should check if they are lead free. **44mm Solid Timber Core** that is thermally efficient and extremely secure.

Hidden Edge Banding

so the front of your door remains a solid, glorious slab of colour.

'Through' Colour ABS Skins

made from the same durable plastic as Lego©. Also, because the entire skin is made of a solid colour, any scratches are practically hidden.

Lead Free, 5 Chamber Profile

which uses 100% recycled reinforcing. Generally, the more chambers that a profile uses, the stronger and more thermally efficient they are.

Wood Grain Effect Skin

that gives all of the aesthetics of timber, but without the time consuming maintenance.

To see our security test video visit www.solidor.co.uk/tv













Security







The **most secure** composite door on the market

Lock options

The Largest Deadbolt in the UK!

On lever handle doors we fit our Avantis Secured by Design lock. This has the industry's largest 25.4mm deadbolt for added security.

It also has built in compression and dampeners to give the smoothest operation on the market.

Automatic AV2 Mech Lock

The automatic AV2 mechanical lock operates as a slam secure lock as soon as the door is closed.

AV2 B allows home owners to unlock the door from a distance using a remote control device. (Only available with a lever/lever handle)

Automatic AV3 Mech Lock

The new autoLock AV3 automatic multi-point locking system has a magnetic trigger in the frame. Two self-locking sturdy hooks provide security and two sealing elements ensure correct closure.

A daytime release function is integrated as standard with easy one-handed operation or motorised release.

Lock Positioning



Standard Slam Shut Auto

The Slam Shut lock is an automatic multi-point locking system. It features two

self-locking hooks to provide additional security and two sealing elements ensure correct closure.



Heritage Slam Shut Lock

The aesthetics of a traditional rim latch, but incorporates the latest high security slam shut technology.

The lock automatically engages as the door closes.



Key Operated Multi-Point

Customers who do not want handles can upgrade to our key operated multi-point lock.

Supreme Security Accreditations



















£5000 Home Owner **GUARANTEE**

A Solidor fitted with a 3 Star Security Ultion cylinder and 2 Star Security LockLock handle qualifies for our £5,000 Homeowner Guarantee



Offering you *real* peace of mind

ALSO, EVERY SOLIDOR IS FITTED WITH ULTION AS STANDARD THAT MEANS IF AN INTRUDER BREAKS INTO YOUR HOME AS A RESULT OF SNAPPING ULTION, ULTION WILL PAY YOU £1000





A Colourful Entrance

We offer the largest range of colours from stock in the UK.

Choose from 23 colours inside and/or outside for the door with 18 frame colour options.


























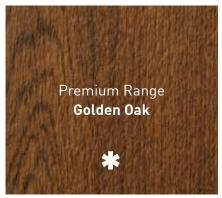
* Available as a door and/or a frame option

*Due to the limitations of the lithographic printing process, colour samples may not be an exact match to actual doors.























RAL Colour Match for Solidor Door Skins

White Skins - RAL 9016
Black - RAL 9005
Anthracite Grey - RAL 7016
Cream - RAL 9001

Rosewood - Foiled Material
Cobalt Blue - Pantone 7683

French Grey - RAL 7001 Pains
Rich Aubergine - RAL 4007 Irish
Foiled White - RAL 9010 Golde
Twilight Grey - Pantone 7544 Laver
Chartwell Green RAL 6021 (not a perfect match)

Blue Skins - RAL 5011

Green Skins - RAL 6009
Painswick - RAL 7038
Irish Oak - Foiled Material
Golden Oak - Foiled Material
Lavender - Pantone 5285

Red Skins - RAL 3011 Schwarzbraun - RAL 802 Walnut - Foiled Material Peacock Blue - BS381C103 Golden Sand - RAL 1002

Duck Egg Blue British standard range 4800/5252 REF 20-C-33

Please note that all RAL colours are LAB matched and a slight difference in colour can occur. If you are matching paint to one of our doors it is advised that you ask for a colour swatch.



Half Moulded



Half Flat Grain



Quarter Moulded



Milano Side Panel



Milano



Brescia



Thornbury



Ludlow



Harlech




Tenby

Nottingham

Furniture & Accessories

A selection of beautiful accessories and high security locks to perfectly compliment your choice of door. Whether contemporary or traditional you will find an accessory to really make your door stand out.

Door Knockers

















The Architectural Range





The Classical Range









Handles

A large range of premium quality handles to complement our doors. Available with a choice of a standard lever or one of the three exclusive options across the whole range of finishes.











Extra Security

Security Door Guard



Stable Door Latch



Suited where possible

Ironmongery

We have a range of stunning traditional knockers and handles that add a real touch of class.

Traditional Avon Slimline



Traditional Monkey Tail



Traditional Cottage



Traditional Pull Knob





Teardrop Knocker

Not available on Tenby 4, Conway 3, Ludlow, Edinburgh, Harlech or Nottingham





Handmade Ring

Not available on Tenby 4, Conway 3, Ludlow, Edinburgh, Harlech or Nottingham





Letterplate for illustrative purposes only Opens outwards







Finishing Options

OUTER FRAME OPTIONS

Which frame would you like? Choose from Kömmerling Chamfered C70 or Sculptured O70 outer frame.





EDGE BANDING COLOURS

White as standard, brown on Rosewood / Walnut and Schwarzbraun when coloured both sides, caramel on Golden Oak and Irish Oak when coloured both sides. For all other dual colour combination white edge band is use.





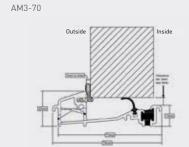


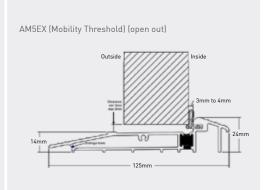


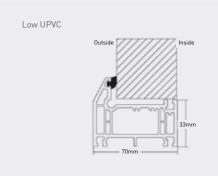
Thresholds

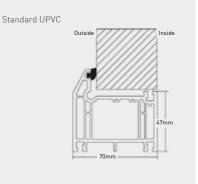
To allow for every circumstance we offer the largest range of door thresholds. The AM3 and AM5EX aluminium threshold are both Part 'M' compliant within the latest Building Regulations for easy access.

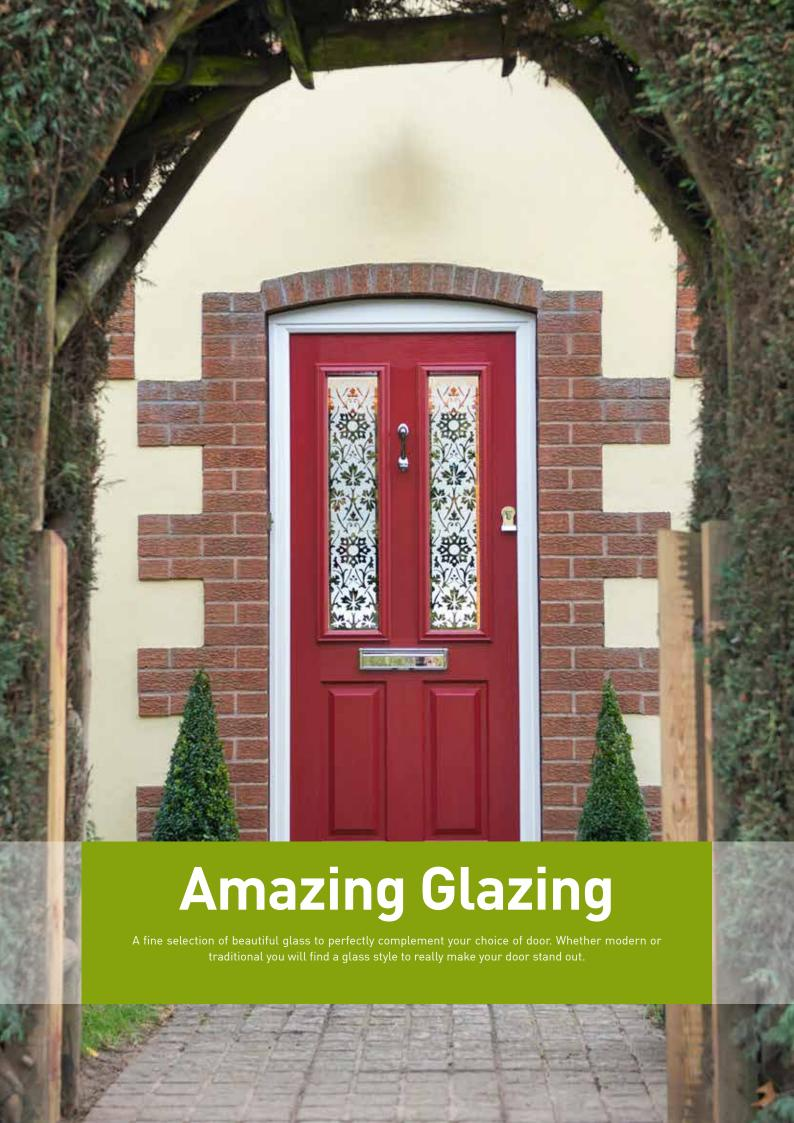


















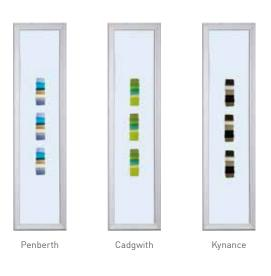


The stunning Cornish landscape that inspires Jo's work



Using carefully selected materials, the glass tiles are laid out and then baked in a kiln, producing really eye catching results.







Hand crafted, each piece of glass is unique, turning the door to your home into a stunning work of art.

0808 163 6232 45



Artistic Glass



Inspired by classical artistic styles, such as art deco, minimalism, and the impressionist movement, The Modernist Range of glass is unique to Solidor.

However, style does not come at the expense of security and every one of our glass designs can be triple glazed and toughened. (Featured hinge is no longer available, please see page 40 for new hinge option)





























Fairmont Paramount Wiltern Gaumont Tate

0808 163 6232 47

Traditional Range



Trio Square Black



Trio Square Blue



Trio Square Butterscotch



Trio Square Green



Trio Square Grey



Trio Square Red



Trio Square Sea Green



Diamond Black



Diamond



Diamond Butterscotch



Red



Quad Black



Blue



Quad Grey



Quad



CSB 5.1FT



CGB-F



CTL 6.1



Open Blind



Closed Blind



CTB 12.3



CTB 18.1



Star Clear



Star Black

Decorative Glass Backing glass not optional. Clear as standard







Modena



Park Lane Bespoke



Victorian



Zinc Art Star



Caledonian Rose Handed



Dorchester



Etched Squares



Linear



London Etch Border



Abstract



Brilliante



Clarity - GOLD



Elegance



Simplicity



Potomac



Prairie



Reflections



Royale



CFT 2.1



CTB 17.2



CTB 19.2



CTL 31.2B



Jewel

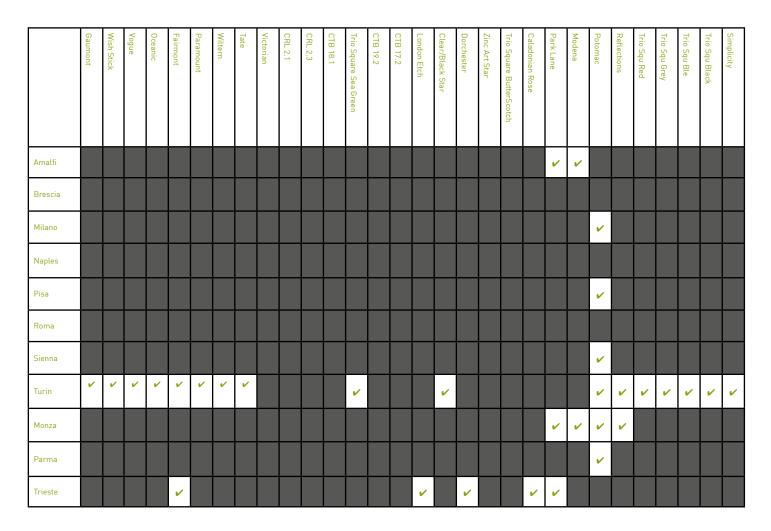
0808 163 6232 49

Traditional Range Matrix

	Gaunont	Wish Stick	Vogue	Oceanic	Fairmont	Paramount	Wiltern	Tate	Victorian	CRL 2.1	CRL 2.3	CTB 18.1	Trio Square Sea Green/Green	CTB 17.2	London Etch	Clear/Black Star	Dorchester	Zinc Art Star	Trio Square ButterScotch	Caladonian Rose	Park Lane Bespoke	Modena	Potomac	Reflections	Trio Squ Red	Trio Squ Grey	Trio Squ Ble	Trio Squ Black	Simplicity	Royale
London																	~			>	~									
Alnwick																					>	~								
Edinburgh															~						V								V	
Berkeley																	V	V		>		V		V						
Conway 1										V							>	V		>			V	~	V	>	>	>	V	V
Conway 3																	>	V		>				~	V	V	>	>	V	~
Ludlow	V	V	V	V	V	V	V	V	V		V			~	V		V	V		>	V	V	V	~	V	V	>	V	V	
Nottingham	~	~	~	V	V	V	V	>						~				V		>	>		>	~	V	V	>	>	V	
Harlech	~	~	~	V	V	V	V	~						V				V		V	V		~	~	V	V	V	V	~	
Tenby 2																	V	V		>		~		~					~	
Tenby 4																	V	V		V		~		~					V	
Beeston			~	V	V	V	~	~					V		~				V		~	~		~					~	
Flint 1													V		~	~			V											
Flint 2												~																		
Flint 3													V			~				>										
Flint 4		~	~	~	V	~	~	~	~												V		~	~	~	>	>	~	~	
Flint 5																					~	~	~	~						
Flint Squ													~		~	~				V										
Stafford													~					~	V		~	~		~					~	~
Stirling				~					~						~		~			~	~									

	Trio Squ Red	Trio Squ Grey	Trio Squ Ble	Trio Squ Black	Simplicity	Royale	Quad Red	Quad Grey	Quad Blue	Quad Black	Prairie	Jewel	Elegance	Diamond Red	Diamond Butterscotch	Diamond B&W	Diamond Black	CTB 19.1	CTL 31.2B	CSB 5.1 FT	CTB12.3 Clear	CTB 17.1	CTL 6.1	CTB12.3 BG	Clarity - Gold Only	CFT 2.1	Brilliante	Abstract	Bullseye
London																													
Alnwick																													
Edinburgh					V																								
Berkeley							~	V	~	~	V		✓																
Conway 1	~	V	V	~	V	V					V		>							V			~		V			V	
Conway 3	~	~	~	~	~	~	~	V	~	~	~		~	V	~	V	~				~	~		~				~	
Ludlow	~	V	V	>	V		>	>	~	~	V	V	>	V	~	V	>	>	V			~			V		V	>	
Nottingham	~	V	V	>	V		>	>	~	~	V	V	V	V	~	V	>	>	>			~			V		V	V	
Harlech	~	V	~	~	~		~	V	~	~	~	~	~	~	~	~	~	V	~			~			~		~	~	
Tenby 2					~		~	V	~	~	V																		
Tenby 4					>		~	>	~	~																			
Beeston					~							V	~	V	~		~										V	~	
Flint 1																													~
Flint 2																													
Flint 3																													~
Flint 4	V	>	٧	>	>		>	٧	>	>	>	V	٧	>	>	>	>	٧	>			>			>	>	>	>	
Flint 5																													
Flint Squ																													~
Stafford					>	>	~	>	~	~		~	>	V	>	~	~								~		~	>	
Stirling																													

Italia Range Matrix













solidor.co.uk







Potomac



Bullseye

	Royale	Quad Red	Quad Grey	Quad Blue	Quad Black	Prairie	Jewel	Elegance	Diamond Red	Diamond Butterscotch	Diamond B&W	Diamond Black	CTB 19.1	CTL 31.2B	CSB 5.1 FT	CTB12.3 Clear	CTB 17.1	CTL 6.1	CTB12.3 BG	CTB12.1	Clarity - Gold Only	Brilliante	Abstract	Bullseye	Linear	CTF 2.2	Matrix
Amalfi																									~		~
Brescia																									~		~
Milano																							~				
Naples																								~			
Pisa																							V				
Roma																									>		
Sienna																							V				
Turin	~	V	V	~	~	~	~	~	V	~	~	~	~		~		~				~	٧	~				
Monza																											
Parma																								~			
Trieste																											

















CTB 17.2

CTB 19.2

Abstract

Brilliante

Clarity - GOLD

Elegance

Prairie

Reflections



Beeston Stable

Vintage farmhouse or chic and contemporary, the style is as adjustable as the door itself.

Suited to both period and modern properties alike, the Beeston Stable Door allows you to bring the outside into your home.

▶ Bring the outside in

"They're a great option for a side or rear door" says Selina. "The two independently operating doors bring the outdoors inside, increase the flow of natural light, help with air circulation during the warm summer months, and all the while keep your children and pets safely contained."



Make a feature A

Selina decorated her door with a wreath (they aren't just for Christmas you know!) Keep your door looking fresh all year round by replacing the door wreath with the changing seasons.

All of our standard, and many of our Italia Collection, door styles can be converted into a stable door.

▼Create a landing spot

Give your outdoor space or porch area a sense of comfort by placing a piece or two of weather-resistant furniture near the entry. A bistro set is an easy addition for any patio size, and a perfect spot to relax outdoors with a cup of coffee!



Selina Says

"It took a while for us to decide what colour to choose, but their design your own door application was fantastic, I'm so happy we went for Anthracite Grey."

Selina used our online door designer to create her dream door. Try it for yourself here:

http://doordesigner.solidor.co.uk/





To create your perfect Solidor go online

www.doordesigner.solidor.co.uk

KJM Group Ltd 9 Mylen Business Centre Andover Hampshire SP10 3HR

www.kjmgroup.co.uk

01264 359355 sales@kjmgroup.co.uk









